# \*\* 1.4 Feedback System \*\*

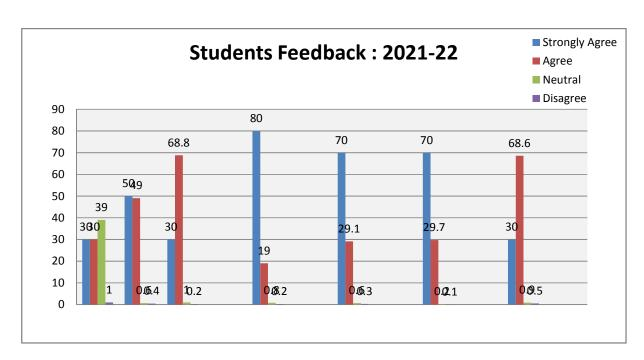
- 1.4.1 Institution obtains feedback on the syllabus and its transaction at the institution from the following stakeholders-
- 1. Students
- 2. Teachers
- 3. Employer
- 4. Alumni

# **Key Indicator- 1.4 Feedback System**

**Students Feedback: 2021-22** 

**Students feedback**: The students are the most important stakeholders of Higher Education system. The interest and participation of students at all levels in both internal quality assurance and external quality assurance have to play a central role. From the current academic year the college has started offline feedback system. We have collected offline feedback from our under graduate students and post graduate students. A special four point scale feedback form on the curriculum is developed.

|           | Curriculum Evaluation Points                               | Response in Percentage |       |         |          |  |
|-----------|--|------------------------|-------|---------|----------|--|
| Q.<br>No. |  | Strongly<br>Agree      | Agree | Neutral | Disagree |  |
| 1.        | Curriculum updated enough                                  | 30                     | 30    | 39      | 1        |  |
| 2.        | Curriculum contents interesting                            | 50                     | 49    | 0.6     | 0.4      |  |
| 3.        | Curriculum fulfilling your Expectation                     | 30                     | 68.8  | 1       | 0.2      |  |
| 4.        | Curriculum helping in Developing your Personality          | 80                     | 19    | 0.8     | 0.2      |  |
| 5.        | Curriculum applicable in your Daily life                   | 70                     | 29.1  | 0.6     | 0.3      |  |
| 6.        | Curriculum is relevant for the Solution of local program   | 70                     | 29.7  | 0.2     | 0.1      |  |
| 7.        | Need to include skill based<br>Content in current syllabus | 30                     | 68.6  | 0.9     | 0.5      |  |



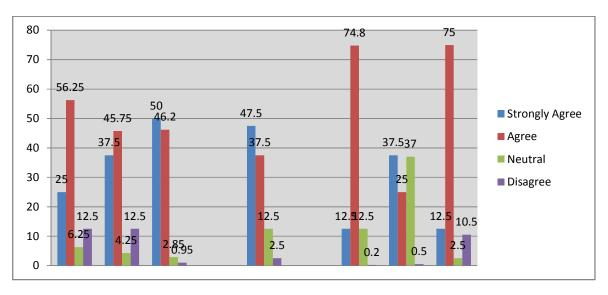
On an average 52% students are strongly agree, 42% are Agree, 06% are Neutral, 0.38% are Disagree with the current syllabus of the various programme .

#### **Teachers Feedback: 2021-22**

**Teachers Feedback:** The students are the most important stakeholders of Higher Education the college is affiliated to the Hemchand Yadav Vishwavidhalaya, Durg (C.G.) and follows the prescribed curriculum. Still offline feedback on curriculum is taken by the respective subject teachers regarding suggestions on improvement of the syllabus.

|           | Curriculum Evaluation Points                        | Response in Percentage |       |         |          |  |
|-----------|---|------------------------|-------|---------|----------|--|
| Q.<br>No. |   | Strongly<br>Agree      | Agree | Neutral | Disagree |  |
| 1.        | Current syllabus is need based                      | 25                     | 56.25 | 6.25    | 12.5     |  |
| 2.        | Curriculum having current content                   | 37.5                   | 45.75 | 4.25    | 12.5     |  |
| 3.        | Programmes outcomes of the Syllabus is well defined | 50                     | 46.2  | 2.85    | 0.95     |  |
| 4.        | Curriculum having good academic Flexibility         | 47.5                   | 37.5  | 12.5    | 2.5      |  |
| 5.        | The course content fulfills the need of students    | 12.5                   | 74.8  | 12.5    | 0.2      |  |
| 6.        | Need of review of the syllabus                      | 37.5                   | 25    | 37      | 0.5      |  |
| 7.        | Curriculum enhanced employability                   | 12.5                   | 75    | 2.5     | 10.5     |  |

### **Teachers Feedback: 2021-22**

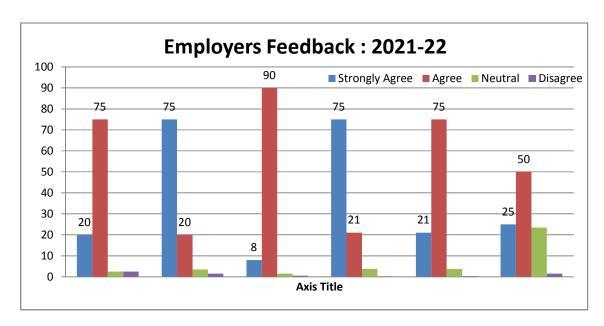


On an average 31% Teachers are strongly agree, 51% are agree, 11% are Neutral and 5% are disagree with the current syllabus of the various programmes.

# **Employer Feedback: 2021-22**

**Employers Feedback :** Employer Feedback is collected and analyzed on the syllabus designed by Hemchand Yadav Vishwavidhalaya, Durg (C.G.)

| Q.N. | Question  | Response in percentage |       |         |          |
|------|---|------------------------|-------|---------|----------|
|      |   | Strongly<br>Agree      | Agree | Neutral | Disagree |
| 1    | Was the curriculum followed by the employee relevant for employability?     | 20                     | 75    | 2.5     | 2.5      |
| 2    | Whether the curriculum is effective in developing innovative thinking.      | 75                     | 20    | 3.5     | 1.5      |
| 3    | Does the syllabus is effective in developing skill oriented human recourses | 8                      | 90    | 1.5     | 0.5      |
| 4    | Whether the syllabus is helpful for developing of team work abilities.      | 75                     | 21    | 3.8     | 0.2      |
| 5    | Does the current syllabus is need based.                                    | 21                     | 75    | 3.7     | 0.3      |
| 6    | Does the syllabus is effective for development of entrepreneurship.         | 25                     | 50    | 23.5    | 1.5      |

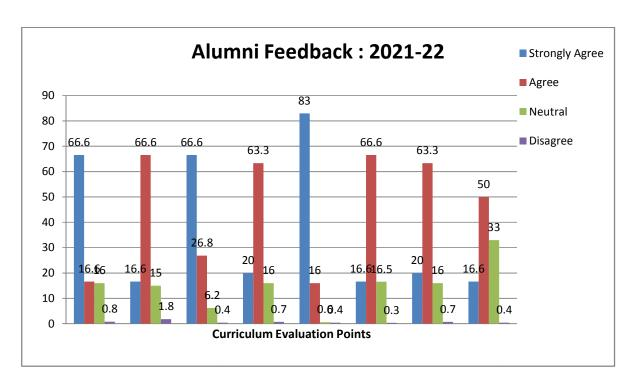


From the above diagram it is seen that the more than 37% employer say that the curriculum is effective for development of communication skills and relevant for employability. More than 55% employers rated that the curriculum is effective in developing innovative thinking, team work abilities and entrepreneurship

#### Alumni Feedback: 2021-22

**Alumni Feedback:** Our alumni are valuable for us. They provide us the inputs regarding improvement in facilities and employability of our students. We appeal our alumni to provide there sincere feedback on curriculum. Based of the comments of the alumni, the analysis is done as follows:

| Question           | Curriculum Evaluation Points                             | Response in Percentage |       |         |          |
|--------------------|--|------------------------|-------|---------|----------|
| Question<br>Number |  | Strongly<br>Agree      | Agree | Neutral | Disagree |
| 1.                 | Need of syllabus updation.                               | 66.6                   | 16.6  | 16      | 0.8      |
| 2.                 | Course content is interesting                            | 16.6                   | 66.6  | 15      | 1.8      |
| 3.                 | Course curriculum intellectually. Stimulate you          | 66.6                   | 26.8  | 6.2     | 0.4      |
| 4.                 | Course curriculum fulfilling your Expectations.          | 20                     | 63.3  | 16      | 0.7      |
| 5.                 | Programme help in developing Your personality.           | 83                     | 16    | 0.6     | 0.4      |
| 6.                 | Curriculum meet contemporary needs?                      | 16.6                   | 66.6  | 16.5    | 0.3      |
| 7.                 | Materials related to the curriculum is easily available? | 20                     | 63.3  | 16      | 0.7      |
| 8.                 | Curriculum is job oriented?                              | 16.6                   | 50    | 33      | 0.4      |



On an average 38.25% Alumni are strongly agree, 46.15% are agree, 14.91% are Neutral, 0.68% are disagree with the current syllabus of the various programmes designed by the Hemchand Yadav Vishwavidhalaya, Durg (C.G.)

हाँ. प्रदीप कुमार जम्बुलकर Principal, Govt. Nehruiशाखे. College DONGARGARH